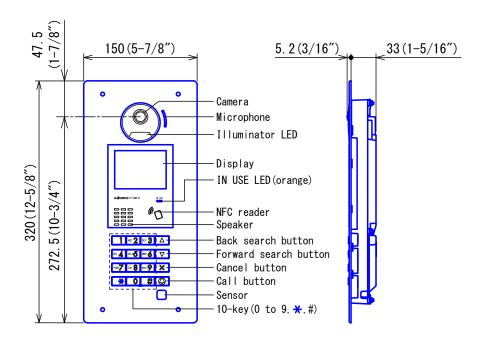
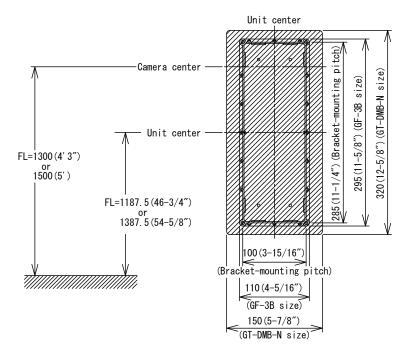
## ■PRODUCT DRAWING

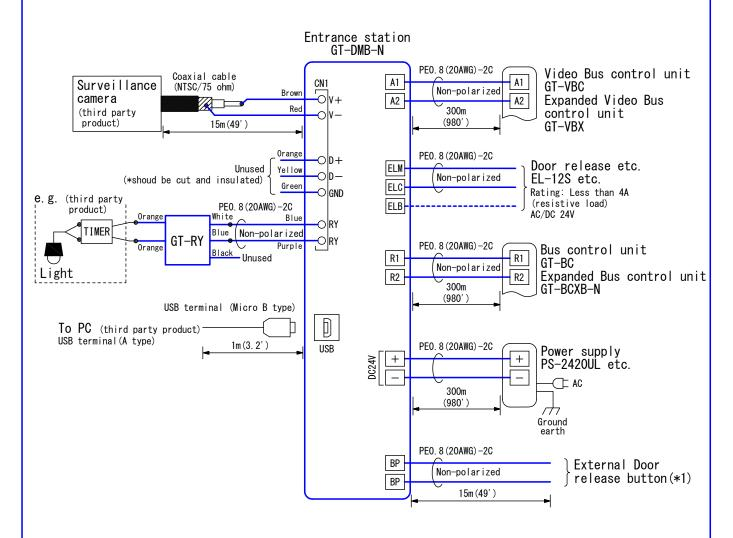


## ●MOUNTING (using GF-3B)



DESCRIPTION	FIG. NAME		UNIT	DATE
ENTRANCE STATION	PRODUCT DRAWING		mm	8 June, 2017
MODEL NO.	FIG. NO.	PAGE	REVISION	AIBHANE
GT-DMB-N	G55618-1-6	1/6	1	AIPHONE

## ■WIRING DIAGRAM



PE: Polyethylene-insulated PVC jacket cable

#### \*1. Input specifications

Input method	N/O(Normally Open) contact
Detection confirmation time	100ms or more
Closed contact resistance	1kΩ or less
Open contact resistance	50kΩ or more
Terminal short current	10mA or less
Open circuit voltage between terminals	3.3V DC or less

DESCRIPTION	FIG. NAME		UNIT	DATE
ENTRANCE STATION	WIRING DIAGRAM		mm	8 June, 2017
MODEL NO.	FIG. NO.	PAGE	REVISION	AIBHANE
GT-DMB-N	G55618-2-6	2/6	1	AIPHONE

#### ■ IMAGE VIEW AREA & MOUNTING HEIGHT

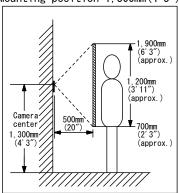
# 

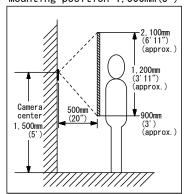
- Objects appear smaller due to greater distortion in the surrounding sections compared to the central section, but a wider area is displayed.
- Image view area depends on the camera zoom position.

#### ●WIDE

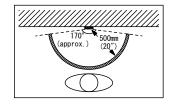
#### Vertical

Mounting position 1,300mm(4'3") Mounting position 1,500mm(5')



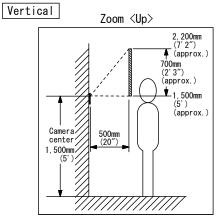


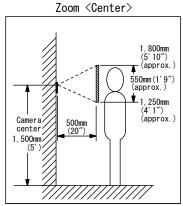
## Horizontal

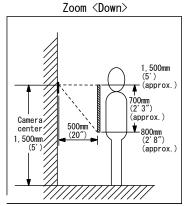


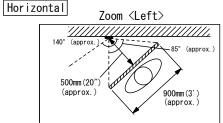
◆ An area over a range of approx. 170° in a 500mm(20″) radius from the camera is displayed. (The display range is a rough estimation and may change due to the installation environment.)

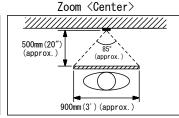
## ●Z00M (Mounting position 1,500mm(5'))

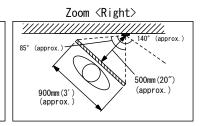








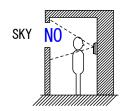




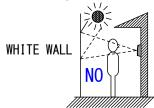
DESCRIPTION ENTRANCE STATION	IMAGE VIEW AREA		UNIT	DATE 8 June, 2017
MODEL NO.	FIG. NO.	PAGE	REVISION	AIBHANE
GT-DMB-N	G55618-3-6	3/6	1	<b>AIPHONE</b>

#### **■**RESTRICTIONS

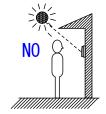
- When use in Main section, the ID1 of Entrance station cannot be used.
- For power supply, use Aiphone power supply model or model specified for use with system.
- Run audio, video and power wire in each separate cable.
- Install vertically.
- Survaillance camera connection is only NTSC signal.
- Avoid to installations in the following locations;



Locations where sky is the background(upper floors of Condominiums, etc.)



The background of the visitor is a white wall.



Where the location is strongly sunlit.

Wires should be separate from each others.
 (Entangling of wires may cause degradation of image quality.)

#### ■ RESTRICTIONS ON WIRING

• For wiring, it is recommended to use a single PVC jacketed cable with PE(polyethylene) insulation.

The following cables cannot be used;

- Individual conductors
- Coaxial cable
- Twisted pair cable
- Cable with conductors in odd number



COAXIAL CABLE

ODD NO.
OF CONDUCTORS



- Keep the intercom wires more than 30cm (12") away from AC power lines, as they may cause noise or other malfunctions. When using an existing cable run, the system may not work properly due to the type of the existing cables. In that case, it will be necessary to install new cables.
- Unused connector lead wire should be cut and insulated.

#### **■**FUNCTIONS

- Calling/communicating with video image with Residential/tenant station or Guard station.
- Audio and pictograph guidance available.
- Activating door release from a Residential/tenant station or Guard station.
- Setting or releasing linkage with a Residential/tenant stations and Guard stations.
- Setting data transfer available to Guard stations and the other Entrance stations.
- Name search
- Monitor-sensor-activated auto ON function for display.
- Call operation screen, Greeting message Picture or Quick list is available to the standby screen.

DESCRIPTION	FIG. NAME		UNIT	DATE
ENTRANCE STATION	RESTRICTIONS/FU	RESTRICTIONS/FUNCTIONS		8 June, 2017
MODEL NO.	FIG. NO.	PAGE	REVISION	AIBHANE
GT-DMB-N	G55618-4-6	4/6	1	AIPHONE

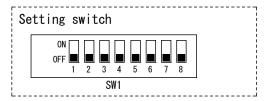
## ■ SETTING

## • PROGRAM MODE

	Item		Setting value/choices	Default
SELECT LANGUAGE			ENGLISH/FRANCAIS/NEDERLANDS/ESPAÑOL/	ENGLISH
			DEUTSCH/NORSK/ITALIANO/TÜRK/SUOMI	LNULION
CHANGE PASSCODE	ADMIN PASSCODE (*3)	NUMBER INPUT	"*"+4DIGITS	*1111
		NFC CARD	-	-
	MANAGER PASSCODE	NUMBER INPUT	"#"+4DIGITS	#2222
		NFC CARD	-	-
PROGRAMMING (*3)	PROGRAMMING (*2)		-	-
		CAMERA PRESET	1-9	5
	TRANSFER DATA	ENTRANCE	1–16	-
		GUARD STATION	1-4	-
	VERIFY PROGRAM (*2)		-	-
SYSTEM SETTINGS	CALLING METHOD (*3)		NAME/#SEARCH, SECT LIST+UNIT# (*1), UNIT NUMBER, SECT#+UNIT# (*1)	NAME/#SEARCH
	SECTION INFO (*3)	SECTION #	1-4 alphanumeric characters	-
		SECTION NAME	0-32 alphanumeric characters	-
	RESIDENT INFO	UNIT # (*3)	1-6 alphanumeric characters	-
		ENTRANCE	0-32 alphanumeric characters	-
	GUARD INFO (*3)	GUARD #	1-6 alphanumeric characters	-
		GUARD NAME	0-32 alphanumeric characters	-
STATION SETTINGS	ACCESS CODE	NUMBER INPUT	4-6 DIGITS	-
		NFC CARD	-	-
	TIMER SETTINGS	OPERATION TIMER (*3)	15-99SEC.	15 SEC.
		PROGRAM TIMER (*3)	30-99SEC.	60 SEC.
		CALL DURATION	30-99SEC.	45 SEC.
		UNLOCK TIMER	00-20SEC.	00 SEC.
	GUIDANCE LANGUAGE		NO GUIDANCE/ENGLISH/FRANCAIS/ NEDERLANDS/ESPAÑOL/DEUTSCH/NORSK/ TONE	NO GUIDANCE
	SCREEN SETTINGS	SCREEN THEME	A/B	Α
		SCROLL SPEED	0-9	5
		BRIGHTNESS	0-9	5
	SORT SETTINGS	DICDLAY HALL #	OFF /ON	
	SUKI SETITINGS	DISPLAY UNIT #	OFF/ON	ON
	SURT SETTINGS	SORT SETTING	SORT BY NAME/SORT BY UNIT#	SORT BY NAME
	STANDBY SCREEN		•	
		SORT SETTING	SORT BY NAME/SORT BY UNIT#	SORT BY NAME
		SORT SETTING GREETING	SORT BY NAME/SORT BY UNIT# 160 characters	SORT BY NAME
		SORT SETTING GREETING OPERATION	SORT BY NAME/SORT BY UNIT# 160 characters	SORT BY NAME
		SORT SETTING GREETING OPERATION PICTURE	SORT BY NAME/SORT BY UNIT# 160 characters	SORT BY NAME  AIPHONE
	STANDBY SCREEN	SORT SETTING GREETING OPERATION PICTURE	SORT BY NAME/SORT BY UNIT# 160 characters 1-4	SORT BY NAME  AIPHONE -
	STANDBY SCREEN  MONITOR SETTING	SORT SETTING  GREETING  OPERATION  PICTURE  QUICK LIST	SORT BY NAME/SORT BY UNIT# 160 characters 1-4 OFF/ON	SORT BY NAME  AIPHONE - OFF AUTO LIGHTING
	STANDBY SCREEN  MONITOR SETTING NIGHT LIGHTING	SORT SETTING GREETING OPERATION PICTURE	SORT BY NAME/SORT BY UNIT#  160 characters  1-4  OFF/ON AUTO LIGHTING/ALWAYS OFF	SORT BY NAME  AIPHONE - OFF
	STANDBY SCREEN  MONITOR SETTING NIGHT LIGHTING	SORT SETTING  GREETING  OPERATION  PICTURE  QUICK LIST	SORT BY NAME/SORT BY UNIT#  160 characters  1-4 0FF/ON AUTO LIGHTING/ALWAYS OFF ZOOM/WIDE/ZOOM 3S>>WIDE/	SORT BY NAME  AIPHONE - OFF AUTO LIGHTING
	STANDBY SCREEN  MONITOR SETTING NIGHT LIGHTING	SORT SETTING GREETING OPERATION PICTURE QUICK LIST  CAMERA DISPLAY	SORT BY NAME/SORT BY UNIT# 160 characters 1-4 0FF/ON AUTO LIGHTING/ALWAYS OFF ZOOM/WIDE/ZOOM 3S>>WIDE/ WIDE 3S>>ZOOM	SORT BY NAME  - AIPHONE - OFF AUTO LIGHTING ZOOM LIGHT CONTROL
	STANDBY SCREEN  MONITOR SETTING NIGHT LIGHTING	SORT SETTING GREETING OPERATION PICTURE QUICK LIST  CAMERA DISPLAY LIGHT OR CCTV (*3)	SORT BY NAME/SORT BY UNIT#  160 characters  1-4  OFF/ON  AUTO LIGHTING/ALWAYS OFF  ZOOM/WIDE/ZOOM 3S>>WIDE/ WIDE 3S>>ZOOM  LIGHT CONTROL/CCTV SWITCH	SORT BY NAME  - AIPHONE - OFF AUTO LIGHTING ZOOM LIGHT CONTROL
	STANDBY SCREEN  MONITOR SETTING NIGHT LIGHTING	SORT SETTING GREETING OPERATION PICTURE QUICK LIST  CAMERA DISPLAY LIGHT OR CCTV (*3) CAMERA PRIORITY (*3)	SORT BY NAME/SORT BY UNIT#  160 characters  1-4  OFF/ON  AUTO LIGHTING/ALWAYS OFF  ZOOM/WIDE/ZOOM 3S>>WIDE/ WIDE 3S>>ZOOM  LIGHT CONTROL/CCTV SWITCH  INTERNAL CAMERA/EXTERNAL CAMERA 1-9	SORT BY NAME  - AIPHONE - OFF AUTO LIGHTING ZOOM LIGHT CONTROL INTERNAL CAMER
OTHER SETTINGS	STANDBY SCREEN  MONITOR SETTING  NIGHT LIGHTING  CAMERA SETTINGS	SORT SETTING GREETING OPERATION PICTURE QUICK LIST  CAMERA DISPLAY LIGHT OR CCTV (*3) CAMERA PRIORITY (*3)	SORT BY NAME/SORT BY UNIT#  160 characters  1-4  OFF/ON  AUTO LIGHTING/ALWAYS OFF  ZOOM/WIDE/ZOOM 3S>>WIDE/ WIDE 3S>>ZOOM  LIGHT CONTROL/CCTV SWITCH  INTERNAL CAMERA/EXTERNAL CAMERA  1-9  OFF/ON	SORT BY NAME  - AIPHONE - OFF AUTO LIGHTING ZOOM LIGHT CONTROL INTERNAL CAMER. 5
OTHER SETTINGS	STANDBY SCREEN  MONITOR SETTING NIGHT LIGHTING	SORT SETTING GREETING OPERATION PICTURE QUICK LIST  CAMERA DISPLAY LIGHT OR CCTV (*3) CAMERA PRIORITY (*3)	SORT BY NAME/SORT BY UNIT#  160 characters  1-4  OFF/ON  AUTO LIGHTING/ALWAYS OFF  ZOOM/WIDE/ZOOM 3S>>WIDE/ WIDE 3S>>ZOOM  LIGHT CONTROL/CCTV SWITCH  INTERNAL CAMERA/EXTERNAL CAMERA 1-9	SORT BY NAME  AIPHONE OFF AUTO LIGHTING ZOOM LIGHT CONTROL INTERNAL CAMERA 5 OFF

- \*1. For main entrance stations only.
  \*2. For tenant entrance stations only.
  \*3. The items cannot be set with the Manager authority.

DESCRIPTION	FIG. NAME		UNIT	DATE
ENTRANCE STATION	SETTING		mm	8 June, 2017
MODEL NO.	FIG. NO.	PAGE	REVISION	AIBUANE
GT-DMB-N	G55618-5-6	5/6	1	AIPHONE



- Sets the ID of this entrance station. (ID 1-16)
  - \*(9)-(16): GT-BCXB-N Common trunk line 2······ SW1-2~4
- Set the event that triggers LCD (Sensor detection/Operation of this unit) ...... SW1-7
- Unused······ SW1-5~6

## ■ SPECIFICATIONS

Power source	DC 24V. S	DC 24V. Supplied from a power supply unit (PS-2420 etc.)				
Type of communication	Open void	Open voice communication (Voice-actuated)				
Ambient temperature	-10 <b>~</b> +60°	-10~+60°C (+14 ~+140° F)				
Monitor	3.5 inch	3.5 inch TFT color LCD				
Pixels	230, 000 p	oixels (approx.), QVGA (	320 × 240)			
Mounting	Flush wal	I-mount				
Makawial	Panel: St	cainless steel				
Material	Case: Sel	Case: Self-extinguishing ABS resin				
llmi+ anlau	Panel: St	Panel: Stainless steel with hairline finishing				
Unit color Case: Black						
Weight	1, 200g (a	1, 200g (approx.) (2. 70 lbs)				
Electrical box	GF-3B (no	GF-3B (not included)				
IP rating	IP54	IP54				
IK rating	IK07	IK07				
Remarks	NFC recei	NFC receiver is equipped (Card type A, F)				
DESCRIPTION	FIG. NAME UNIT DATE			DATE		
ENTRANCE STATION	SETTING/SPECIFICATIONS mm 8 June, 2			8 June, 2017		
MODEL NO.		FIG. NO. PAGE			AIBHONE	
GT-DMB-N	G55618-6-6 6/6 1 <b>AIPH</b>				AIPHONE	