Door Stations

• IE/IF Series



IF-DA 1-gang surface





IE/IF Series

USED FOR

IE-1AD(U)

IE-1GD(U)

IE-2AD(U) IE-2A2D(Ú)

TD-nH/B w/DE-UR

(n = 3, 6, 12 & 24) TB-M w/TB-AD1

TB-M w/TB-AD10

IE-8MD





IE-FY Flush w/aluminum cover

Audio only weather-resistant remote

FEATURES

Other possibilities

in lieu of video door.

• At tenant door in VY-EM

• At multiple doors w/TB-ADM10

station.

• IE-DL Series

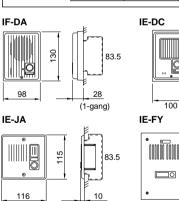


IE-DL1

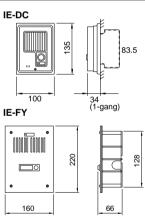


SPECIFICATIONS

Wiring:	2 parallel wires to master, non-polarized					
Wiring distance	Niring distance:					
	Diameter	0.65mmø	0.8mmø	1.0mmø		
	Distance	150m	230m	360m		



(2-gang)



IE-DL2

Box: 185H x 128W x 66D

IE-DL Series

USED FOR

IE-1AD(U) IE-1GD(U) IE-2AD(U) IE-2A2D(U) IE-8MD TD-nH/B w/DE-UR (n = 3, 6, 12 & 24)

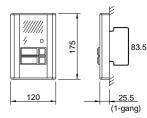
• 1 ~ 3-call surface-mount door

FEATURES

- station with aluminum panel.
- Directory back illumination.
- AC/DC power source.

SPECIFICATIONS

Power source:	12 ~ 16V AC, 140mA or 12 ~ 24V DC, 140mA.						
Communication: Press CALL to ring a flat station. Talk handsfree after the inside station replies.							
Wiring:	4 to 8 w	ires, polarize	ed.				
Wiring distance:							
	Diameter	0.65mmø	0.8mmø	1.0mmø			
-	Distance	150m	230m	360m			



31